# **TEMPERATURE TRANSMITTERS**

#### SEM206 TC

SUITABLE FOR K, J, N, E, T, R, S THERMOCOUPLES PLUS mV

CONFIGURATION USING USB PORT POWERED CONFIGURATOR

> ISOLATED INPUT

OVER RANGE LED INDICATION

(4 to 20) mA OUTPUT



### > INTRODUCTION

The SEM206TC is a cost effective "smart" in head transmitter that accepts thermocouple temperature sensors and converts sensor output over a configured range to a standard industrial (4 to 20) mA transmission signal.

PC configuration allows the user to select TC type, Range, units and Burnout direction, without requiring calibration equipment. Configuration is performed quickly using a our new USB port driven configurator by simply connecting two clips to the SEM206TC loop terminals and following the software instructions. Calibration set up may be saved as a file on the PC for later use.

The SEM206TC in head transmitter incorporates the latest digital technology to ensure accurate drift free performance.

If required the desired range can be specified at the time of order, removing the need for user configuration. If the range is not specified then the transmitter will be shipped with the default range of (0 to 1000) °C type K.

### CONFIGURATION METHOD

#### **EQUIPMENT**

COMPUTER Running Windows XP or later

with USB port

USB CONFIGURATOR SUITE Comprising: USB Configurator,

Leads and download software from www.status.co.uk

#### METHOD

Load PC with USB\_SPEEDLINK software.

Connect USB Configurator to PC USB port using cable.

Connect Tool clips to SEM206 Loop Terminals Red (+) Black (-)

Run software, set configuration required and save to device.

### >

#### SPECIFICATIONS @ 20 ° C

#### **INPUT**

Sensor	Range (°C)	Accuracy
К	-200 to 1370	± 0.1% of F.S. ± 0.5 °C (plus any sensor error)
J	-100 to 1200	± 0.1% of F.S. ± 0.5 °C (plus any sensor error)
E	-200 to 1000	± 0.1% of F.S. ± 0.5 °C (plus any sensor error)
N	-180 to 1300	± 0.1% of F.S. ± 0.5 °C (plus any sensor error)
Т	-200 to 400	± 0.2% of F.S. ± 0.5 °C (plus any sensor error)
R	-10 to 1760	± 0.1% of F.S. ± 0.5 °C over the range 800 to 1600 (plus any sensor error)
S	-10 to 1760	± 0.1% of F.S. ± 0.5 °C over the range 800 to 1600 (plus any sensor error)
	Range (mV)	
mV	-10 to 70	± 0.02 % of full scale

Isolation Tested to 250 V dc Sensor Burnout Either up or down s Cold Junction Range (-40 to 85) °

Either up or down scale output Range (-40 to 85)  $^{\circ}$ C; Accuracy  $\pm 0.5 \, ^{\circ}$ C Tracking  $\pm 0.05 \, ^{\circ}$ C /  $^{\circ}$ C

Stability (-20 to 70)

0 to  $\overline{70}$ ) at zero  $^{\circ}$ C  $\pm$  0.15  $^{\circ}$ C /  $^{\circ}$ C at span  $\pm$  0.1  $^{\circ}$ C /  $^{\circ}$ C

Typically for (-40 to -20) and (70 to 85)

 $\pm$  0.1 % of reading / °C



# TEMPERATURE TRANSMITTERS

**OUTPUT** 

Output Type 2 wire (4 to 20) mA current loop

Output range 4.0 mA to 20.0 mA
Output Connection Screw Terminal

Maximum output 21.5 mA(in high burnout

condition)

Minimum output 3.8 mA (in low burnout

condition)

Accuracy (mA output / 2000) or 5 uA

(Which ever is the greater)

Loop Voltage effect  $\pm 0.2 \text{ uA} / \text{V}$ Thermal drift  $\pm 2 \text{ uA} / {}^{\circ}\text{C}$ 

Maximum output load [(Vsupply-12)/20] K Ohms

(Example 600 Ohms @ 24 V)

**GENERAL SPECIFICATION** 

Update time 500 ms Response Time 1 second

Start up time Within 8 seconds ( Output < 4

mA during start up)
1 minute to full accuracy

Warm-up time 1 minute to full accura Power Supply (12 to 30) Volts dc

**ENVIRONMENTAL** 

Ambient operating range (-40 to +85) °C Ambient storage temperature (-50 to +90) °C

Ambient humidity range (10 to 90) % RH non condensing

**PHYSICAL** 

Dimensions 43 mm diameter; 21 mm height

Weight 31 g (encapsulated)

**APPROVALS** 

EMC - BS EN 61326

Electrical equipment for

measurement control and

laboratory use.

ANNEX A

Immunity test requirements for

equipment intended for use in

industrial locations

ANNEX F Test configurations, operational

conditions and performance criteria for transducers with integrated or remote signal

conditioning.

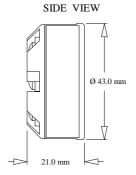
IEC 61000-4-2 Electrostatic discharge

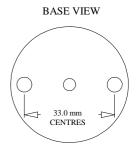
IEC 61000-4-3 EM Field

IEC 61000-4-4 Transient Burst (output)

IEC 61000-4-5 Surge (output)

Note - Sensor input wires to be less than 3 metres to comply.

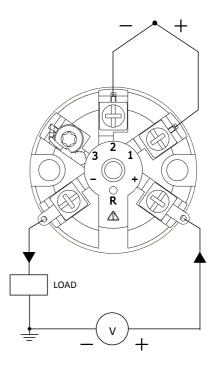




Fixing holes 2 x Ø5.5 mm

Centre hole Ø4.0 mm

## > WIRING CONNECTIONS



ORDER CODE: SEM 206TC

ACCESSORIES: USB CONFIG-UNIT

